Community Resilience Workshop



Copyrighted May 2014. The University of New Orleans. All rights reserved.







- Community Resilience
- ➢ Understanding Your Hazards
- Community Mapping
- Ideas for Successful Response and Recovery
- Strengthen Your Continuity Plan



INTRODUCTIONS





The ability to recover readily from adversity.

The communities that respond best to disasters are ones that are already resilient.









Have a Network of Public/Private Partnerships (including small businesses)





Assess Hazards and Make Plans

Include diverse voices from the community





Are Adaptive and Connected



Communicate




Educate Themselves





Have Available Resources



Protect Vulnerable Populations







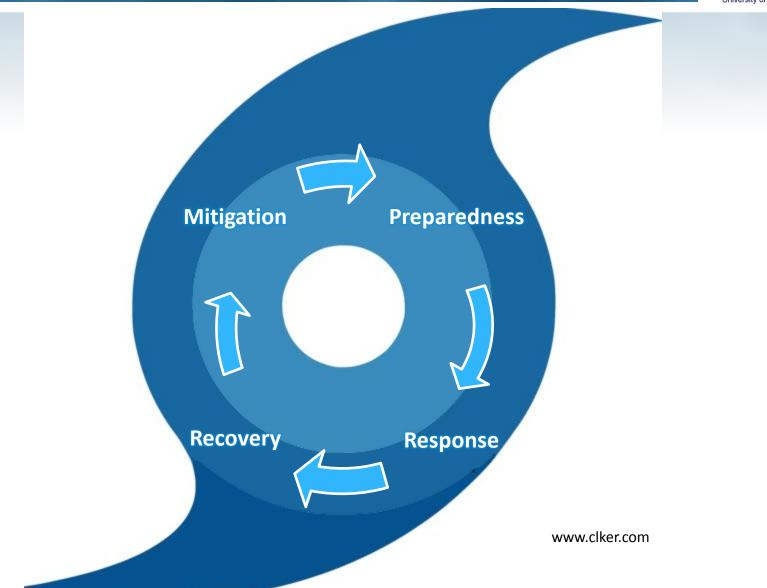
Mitigate At-risk Structures





Disaster Management Cycle






Understanding Your Hazards

- Hazard Mitigation Plans
 - State (www.getagameplan.org)
 - Parish (Hazard Mitigation Office)









Hazards in Louisiana



- Climatological Hazards
 - Droughts
 - Extreme Heat
 - Flooding
 - Thunderstorms
 - Tornadoes
 - Tropical Cyclones
 - Wildfires
 - Winter Weather

- Geological/ Human-Influenced Hazards
 - Coastal Hazards
 - Coastal Erosion
 - Saltwater Intrusion
 - Sea Level Rise
 - Subsidence
 - Dam Failure
 - Earthquake
 - Levee Failure
 - Sinkhole

Hazards and Hazard Assessment



Northwest Parishes

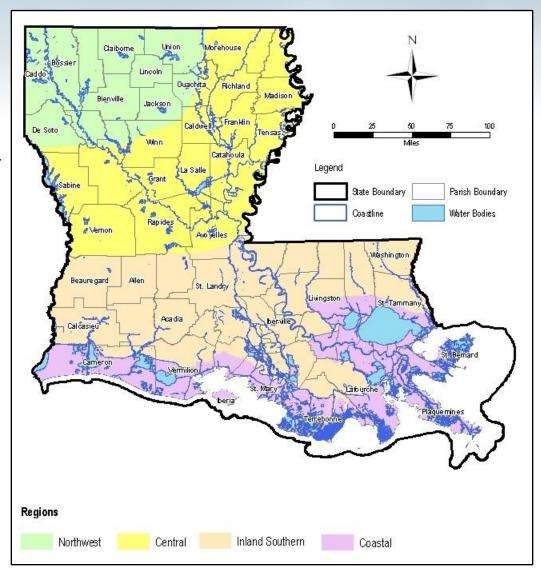
High Risk Hazards:

- hailstorms and ice storms
- tornadoes
- dam failure in the northwestern corner

Inland Southern Parishes

High Risk Hazards:

- flooding due to levee failure and drainage systems
- high winds due to tropical storms, hurricanes, and tornadoes



Coastal Parishes High Risk Hazards:

- storm surge due to saltwater intrusion, coastal erosion, subsidence, and sea level rise
- flooding due to levee failure, drainage systems and subsidence
- high winds due to tropical storms, hurricanes and tornadoes

Central Parishes

High Risk Hazards:

- flooding in riverine areas
- tornadoes in the far northeastern parishes
- hailstorms

Governor's Office of Homeland Security & Emergency Preparedness

STATE OF LOUISIANA



Your Local Hazards

- Check Your Parish Homeland Security & Emergency Preparedness Offices
- http://www.gohsep.la.gov/parishoepnumbers.aspx










































Levee/Dam Failure







Hailstorm/Ice Storm



Definition of Community



A community is a group of individuals united by:

• Place

- Shared Interests
 - Attachment

Place

- Floodplain
- Town
- Neighborhood





Shared Interests

- Business
- Professional
- Institutions
- Service
- Politics
- Faith





Attachment

- Family
- Friends





Community Collaboration



 One needs to make sure that their continuity plan involves the collaboration of community



 Thinking of the different types
of communities you interact with will enhance your plan's comprehensiveness

Who do you have relationships with?



- Nearby
- Functional
- Knowledge-based



(Collicutt, 2008)

Nearby Communities



- Who is next to you?
- Example: If you are a church organization, perhaps a school exists next door.





Functional Communities

- Those organizations that provide and support your agency.
- Example: A bank that helps manage your organization's payroll.







 The community with whom you share ideas and information wherever they are.



Thinking About Your Community



Nearby	Functional	Knowledge-Based
Incarby		KIIOWIEuge-Daseu

Therapeutic vs. Corrosive Community

The Therapeutic Community





Disasters can increase feelings of social bonding, and be "therapeutic" for a community (Barton, 1969).

Therapeutic vs. Corrosive Community

The Therapeutic Community





The "Therapeutic Community" can be a powerful community experience (Barton, 1969).

Therapeutic vs. Corrosive Community

The Corrosive Community





 A loss of trust in community, a breakdown of social relationships, corrosion of community (Picou, Marshall & Gill, 2004).

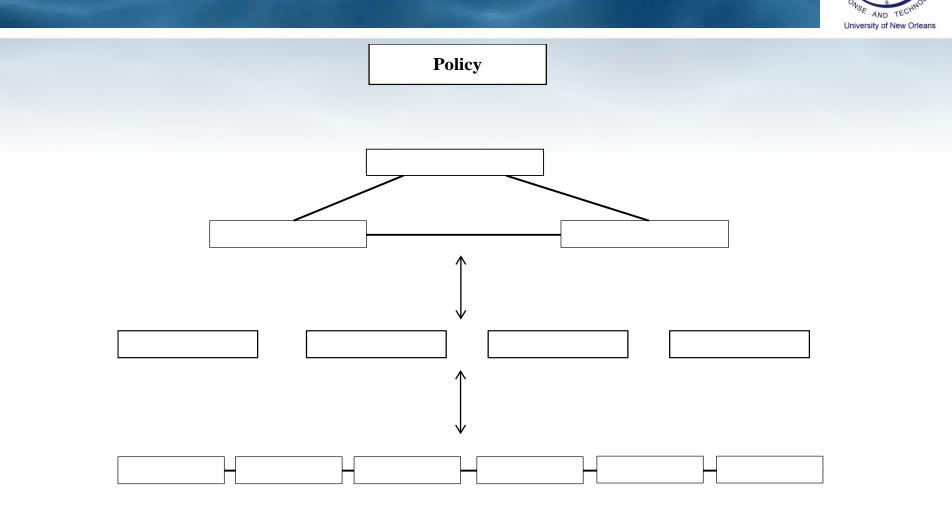
Community Model Intro



Understand the ways that you fit into your community



Who else is in your community?



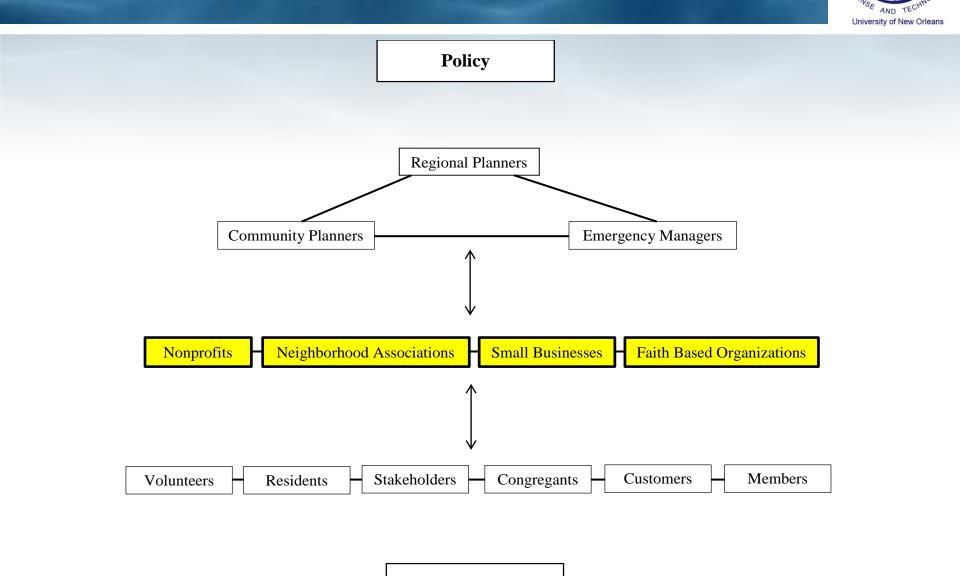
HAZARDS

FOR

CENTER

Community

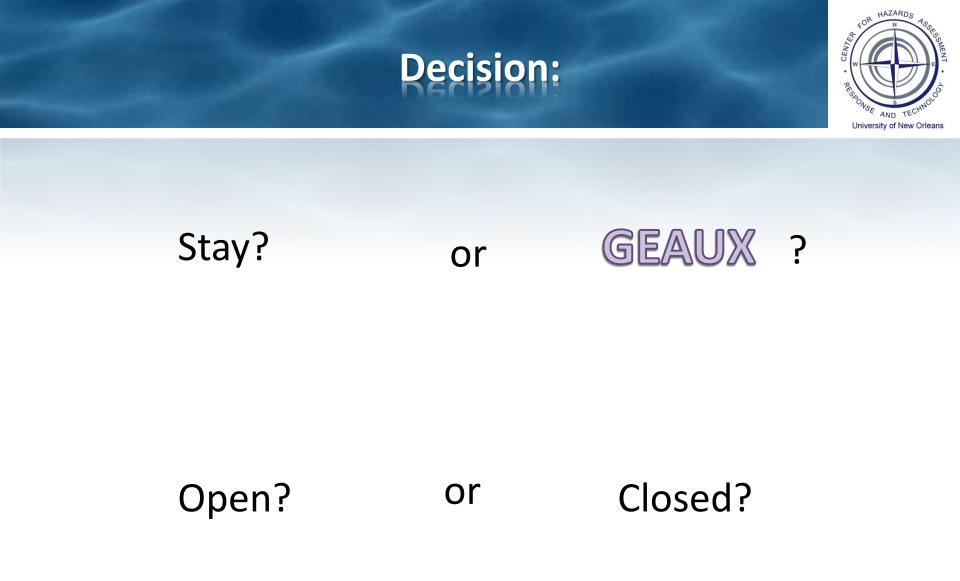
The Complexity of Community



HAZARDS

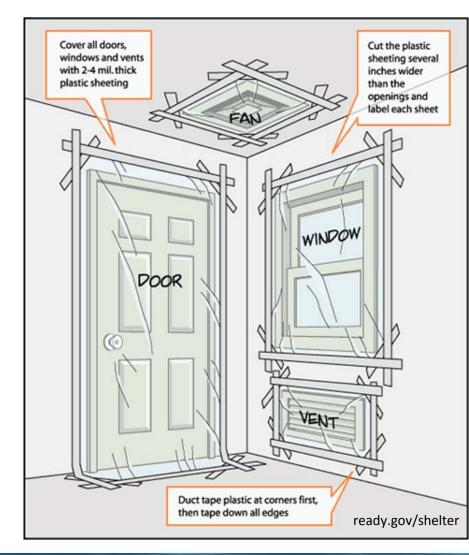
CENTER

Community



Stay – Guidelines for Sheltering in Place

- Stay inside
- Bring supplies
- Secure the area
- Stay informed





Go - Evacuation







The Return






What Can Mitigate These Issues





- Identify individual and group needs
- A Plan


 \odot For both agency and individuals





Strengthen Your Community Continuity Plan





- Resilience = Continuity Plan
- Back up Location
- Continuity Manager
- Back Up Continuity Manager



- Emergency Contacts
 - o **911**
 - o Police
 - o Fire
 - o Insurance Provider









- Make a List of Disasters that Could Impact You
 - Natural disasters (hurricanes)
 - Man-made disasters (industrial accidents)



- Your Community Continuity Planning Team
- Make a List of Everyone Involved in Your Community Continuity Plan
 - Managers
 - Back Up Managers
 - Communications







- Community Continuity Plans = Collaboration
- Coordinate with Others
 - People in Your Building
 - Organizations in Your Neighborhood



- Note Essential Operations
 - o Communications
 - Internet Access
 - o Payroll



www.clker.com





- List Your Key Personnel
- List Your Suppliers/Contractors
 - Back up Services
- List Your Clients



- Have an Evacuation Plan
- Make Your Evacuation Plan Collaborative
- Practice Your Evacuation Plan
 - Warning Signal
 - Place to Meet
 - o Evacuation Manager







- Sheltering in Place
 - Emergency Kit with Emergency Supplies
 - o Safe Room





- Communication is Important
- Share Your Continuity Plan Before an Emergency Occurs
- Share Information During Emergencies





- Cyber Security
 - Protect Computer Hardware
 - o Back up Data
 - o Back up Computers
 - o Back up Records







- Contact Information List
 - In State/Out of State
- Use the Contact Information During an Emergency to Communicate





- Review Your Plan
 - o Annually
 - Update Emergency Information



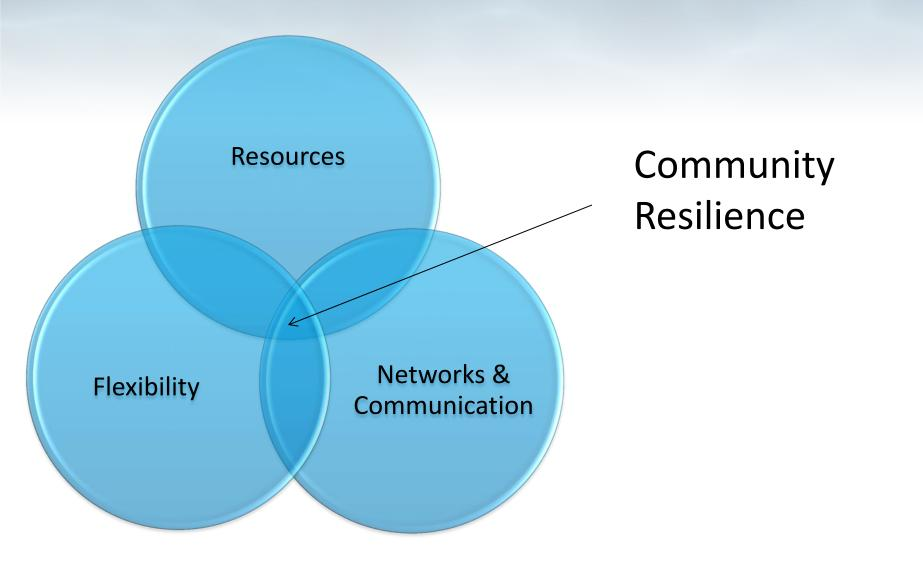


- Continuity Team
- Mitigation and Response Website
- Social Networking Communication Plan
- Evacuation and Shelter in Place Plan
- Evacuation Help Sign Up and Help Line



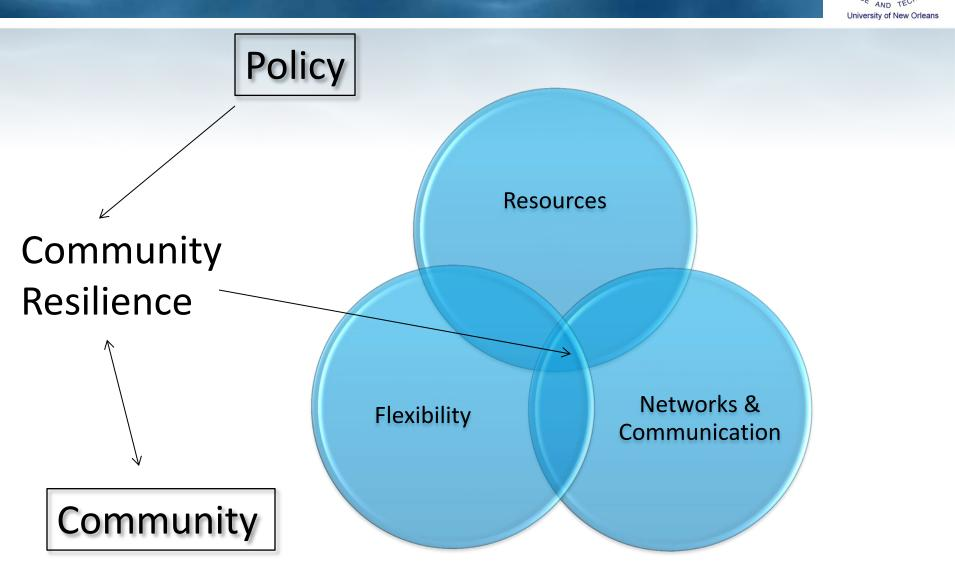
Synthesis





Synthesis

AZARD



Questions?

Thank you.

