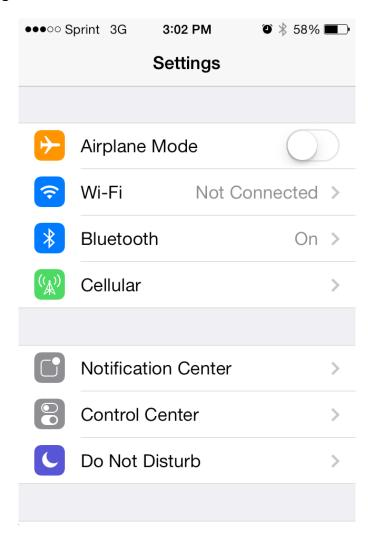
"A member of the University of Louisiana System"

Connecting to UNOSECURE on an iPhone

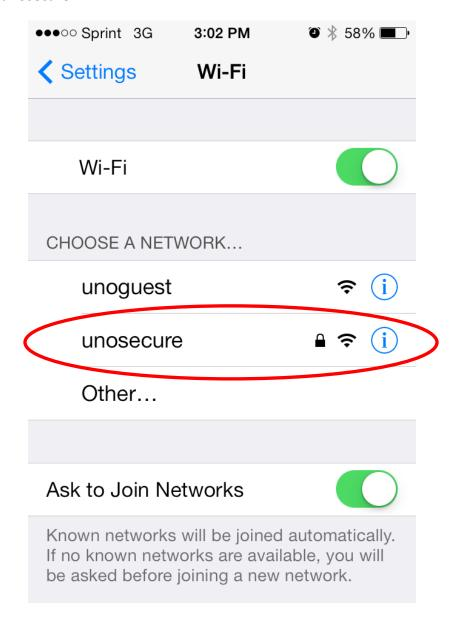
1. Go to Settings and select Wi-Fi.





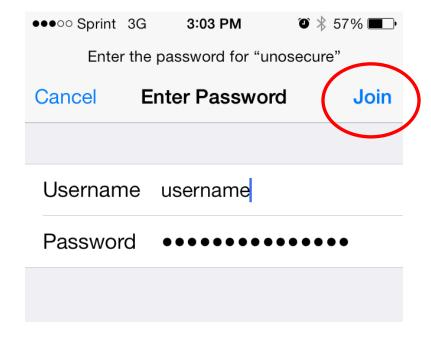
"A member of the University of Louisiana System"

2. Select unosecure.

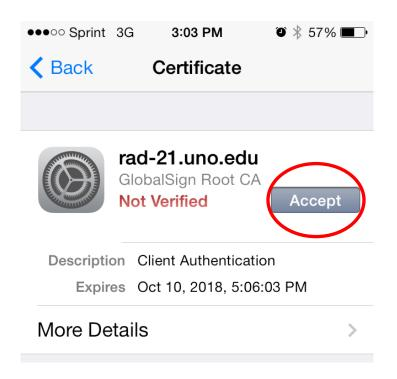


"A member of the University of Louisiana System"

3. Type in your **username** and **password** and click **Join**.

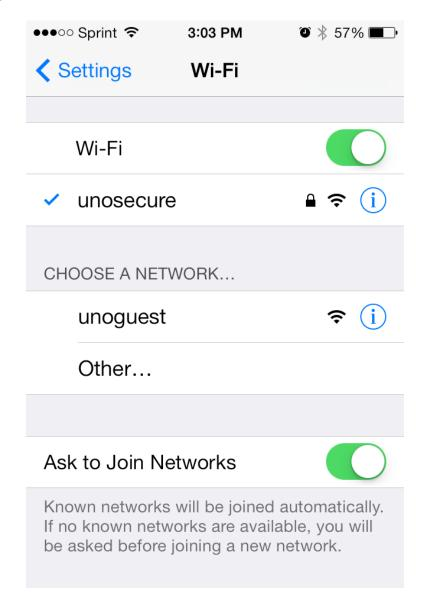


4. A certificate will pop-up. Click **Accept**.





5. Your screen will now show a check mark next to **unosecure**. You are now connected to wireless.



If you encounter any trouble, feel free to contact the Help Desk at (504) 280-4357 or by email at helpdesk@uno.edu. You may also stop by the Help Desk, located in the UCC Room 101.